

National Conference on Renewable Energy and Environment (NCREE-2015)

IMS Engineering College, Ghaziabad

Vol. 2, Issue 1, April 2015



LASER IGNITION SYSTEM IN I C ENGINES FOR CLEANER ENVIRONMENT: A REVIEW

ABHISHEK SAXENA

Assistant Professor, Department of Mechanical Engineering, IMS Engineering College, Ghaziabad, UP, India

Abstract: For more than 150 years, spark plugs have powered internal combustion engines. Automakers are now one step closer to being able to replace this long-standing technology with laser igniters, which will enable cleaner, more efficient, and more economical vehicles. The technique of laser ignition has reached a high degree of maturity. It allows the improvement of performance of large MW gas engines: higher ignition pressures, capability for ignition of leanest mixtures, lower NOx content in the exhaust, higher efficiency. Conventional spark plugs pose a barrier to improving fuel economy and reducing emissions of nitrogen oxides (NOx), a key component of smog. Engines make NOx as a byproduct of combustion. If engines ran leaner -- burnt more air and less fuel -- they would produce significantly smaller NOx emissions. Laser igniters could one day replace spark plugs in automobile engines, Not only would these lasers allow for better performance and fuel economy, but cars using them would also create less harmful emissions.

Key Words: Laser Igniter, Spark Plug, NOx Emissions, Fuel Efficiency, Gas Lasers.

I. INTRODUCTION

Since very long time, spark plugs have powered internal which is slightly on richer side than air-fuel mixture, we spark ignites the compressed air-fuel mixture in the electrodes so fast, the solution is not economical. cylinder, causing a controlled mini-explosion that pushes the piston down. One byproduct of the process is toxic nitrogen oxides (NOx), which pollute the air causing smog and acid rain. Engines would produce less NOx if they burnt more air and less fuel, but they would require the plugs to produce higher-energy sparks in order to do so. While this is technically possible, the voltages involved would burn out the electrodes quite quickly. Laser igniters on the other hand, could ignite leaner mixtures without self-destructing because they don't have electrodes. The operation of internal combustion engines with lean gas-air mixtures, laser igniters results in increase of fuel efficiencies and reduce green-house gas emissions by milliseconds. significant amounts.

II. LIMITATIONS OF SPARK PLUG

Spark plugs only ignite the area of the air-fuel mixture closest to them (the top), with much of the heat of the explosion being absorbed by the metal cylinder walls before it can reach down to the piston. The fuel inside the combustion chamber is not burnt completely by the conventional spark plug. Spark plugBurt air-fuel mixture which is slightly on richer side than air-fuel mixture is the

combustion engines. Located at the top of each engine can use in laser igniters. Spark plugs can ignite leaner fuel cylinder, spark plugs send a high-voltage electrical spark mixtures, but only by increasing spark energy. across a gap between their two metal electrodes. That Unfortunately, these high voltages erode spark plug

III. LASER IGNITERS

A new laser system invented by Japanese researchers could displace the venerable design of spark plugs, which has stood virtually unchanged for the past 150 years. Lasers, by contrast, could focus their beams into the middle of the column, from which point the explosion would expand more symmetrically – and reportedly up to three times faster than one triggered by a spark plug. Additionally, engine timing could be improved, as lasers can pulse within nanoseconds, while spark plugs require



Fig: 3.1 Laser Igniter

In order to cause the desired combustion, a laser would have to be able to focus light to approximately 100 gagawatts per square centimeter with short pulses of more than

Copyright to IARJSET **DOI10.17148/IARJSET** 381



National Conference on Renewable Energy and Environment (NCREE-2015)

IMS Engineering College, Ghaziabad

Vol. 2, Issue 1, April 2015

10 milli-joules each. Previously, that sort of performance Laser ignition, or laser-induced ignition, is the process of could only be achieved by large, starting combustion by the stimulus of a laser light source.



Fig: 3.2 Laser Igniter & Spark Plug

inefficient, relatively unstable lasers. The Japanese researchers, however, have created a small, robust and efficient laser that can do the job. They did so by heating ceramic powders, fusing them into optically-transparent solids, then embedding them with metal ions in order to tune their properties.

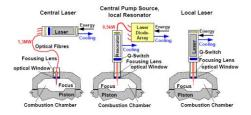


Fig:3.2 Overhead Laser System Attachment

Made from two bonded yttrium-aluminum-gallium segments, the laser igniter is just 9 millimeters wide and 11 millimeters long. It has two beams, which can produce a faster, more uniform explosion than one by igniting the air-fuel column in two locations at once – the team is even looking at producing a laser with three beams. While it cannot cause combustion with just one pulse, it can do so using several 800-picosecond-long pulses.



Fig. 3.3 Different laser sparkplugs developed worldwide

Concept Carynthian Tech Research Villach / AVL Graz, Austria, based on transversally diode-pumped Q-switched Nd:YAG laser

IV. LASER IGNITION & ITS ADVANTAGES

Laser ignition, or laser-induced ignition, is the process of starting combustion by the stimulus of a laser light source. Basically, energetic interactions of a laser with a gas may be classified into one of the following four schemes as listed below:

- A. Thermal breakdown
- B. Non-resonant breakdown
- C. Resonant breakdown
- D. Photochemical mechanisms

The main advantages of laser ignitions are given below:

- A choice of arbitrary positioning of the ignition plasma in the combustion cylinder
- Absence of quenching effects by the spark plug electrodes
- Ignition of leaner mixtures than with the spark plug; lower combustion temperatures and less Nox emissions
- No erosion effects as in the case of the spark plugs, lifetime of a laser ignition System expected to be significantly longer than that of a spark plug
- High load/ignition pressures possible, increase in efficiency
- Precise ignition timing possible
- Exact regulation of the ignition energy deposited in the ignition plasma
- Easier possibility of multipoint ignition
- Shorter ignition delay time and shorter combustion time

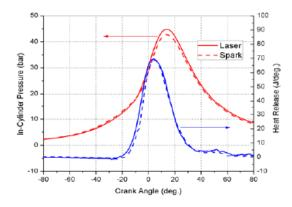


Fig.4.1 Comparison of in-cylinder pressure and heat release rate for LI and SI for wide open throttle (WOT) at 1500 rev/min, airfuel equivalence ratio $\lambda \text{equ} = 1.2$

V. PERFORMANCE REQUIRMENTS FOR LASER IGNITERS

There are certain performance requirements which a practical laser spark plug should posses, are listed below:

MECHANICAL - Laser and mounting must be hardened against shock and vibration

Copyright to IARJSET DOI10.17148/IARJSET 382



National Conference on Renewable Energy and Environment (NCREE-2015)

IMS Engineering College, Ghaziabad

Vol. 2, Issue 1, April 2015

temperature range

PEAK POWER - Laser should provide megawatts raw beam output

AVERAGE POWER - 1-laser per cylinder requires 10Hz for 1200rpm engine operation

LIFE TIME - 100 million shots - good, 500 million shots - better

VI. PRESENT SCENERIO

Lasers promise less pollution and greater fuel efficiency, but making small, powerful lasers has, until now, proven approximately 100 giga-watts per square centimeter with clean environment. short pulses of more than 10 milli-joules each.

In the past, lasers that could meet those requirements were limited to basic research because they were big, inefficient, and unstable. Nor could they be located away from the engine, because their powerful beams would destroy any optical fibers that delivered light to the cylinders. This problem overcame by making composite lasers from ceramic powders. In this the powders is heated and fuse into optically transparent solids and embeds metal ions in them to tune their properties. Ceramics are easier to tune optically than conventional crystals. They are also much stronger, more durable, and thermally conductive, so they can dissipate the heat from an engine without breaking down.

Researchers from Japan's National Institutes of Natural Sciences (NINS) are creating laser igniters that could one day replace spark plugs in automobile engines. The team from Japan built its laser from two vttrium-aluminumgallium (YAG) segments, one doped with neodymium, the other with chromium. They bonded the two sections together to form a powerful laser only 9 millimeters in diameter and 11 millimeters long (a bit less than half an inch).

The composite generates two laser beams that can ignite fuel in two separate locations at the same time. This would

produce a flame wall that grows faster and more uniformly than one lit by a single laser.

The laser is not strong enough to light the leanest fuel mixtures with a single pulse. By using several 800picosecond-long pulses, however, they can inject enough energy to ignite the mixture completely.

A commercial automotive engine will require 60 Hz (or pulse trains per second), The team has already tested the new dual-beam laser at 100 Hz. The team is also at work on a three-beam laser that will enable even faster and more uniform combustion.

ENVIROMENTAL - Laser should perform over a large The laser-ignition system, although highly promising, is not yet being installed into actual automobiles made in a factory. Scientist team from Japan is, however, working with a large spark-plug company and with DENSO Corporation, a member of the Toyota Group.

VI. COCLUSION

In this paper, it is described that how a revolutionary change has come after the positive research work on laser igniters which can replace the conventional spark plug in near future very soon. This replacement of conventional spark plugs to laser igniters will be a milestone in automobile industry. Laser igniters will be able to combust the fuel with lean air-fuel mixture as compare to conventional spark plug, which helps to lower down the hard. To ignite combustion, a laser must focus light to Nox emission and gives better fuel efficiency and a better

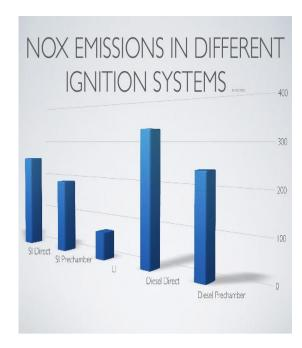


Fig: 7.1 Comparison of Nox emission of various ignition system

REFERENCES

- [1] Michael J. Myers, John D. Myers, Baoping Guo, Chengxin Yang, Christopher R. Hardy, Practical Internal Combustion Engine Laser Spark Plug, Development, SPIE Optics & Photonics 2007. Optical Technologies For Arming, Safing, Fuzing And Firing II, Aug. 28-30, San Diego, Ca.
- [2] H. Su, Vibration Test Specifications for Automotive Products Bases on Measured Vehicle Load Data, Load Simulation & Analysis in Automotive Engineering (SP-2038) SAE Technical Paper 2006-01-0729, SAE World Congress, Detroit Michigan, April 3-6, 2006
- [3] J. Keuren, D. Coffey, BAE Systems Fires 2,000th Round From NLOS Cannon Demonstrator, Online NewRoom, April 5, 2006.
- S. Gupta, R. Sekar, R. Fiskum, "In-cylinder NOx Reduction Technologies in Advanced Reciprocating Engine Systems (ARES), ARES Peer Review, Arlington, VA, Dec. 13-15, 2005.



National Conference on Renewable Energy and Environment (NCREE-2015)

IMS Engineering College, Ghaziabad

Vol. 2, Issue 1, April 2015



- Engine (ARICE) Program and
- Collaborative Status and Update", 2nd Annual Advanced Stationary Reciprocating Engines Conference, SCAQMD Headquarter, Diamond Bar, CA, March 15-16, 2005.
- [6] G. Herdin, J. Klausner, E. Wintner, M. Weinrotter, J. Graf, K. Iskra, "Laser Ignition - a New Concept to Use and Increase the Potentials of Gas Engines', ASME International Combustion Engine Division 2005 Fall Technical Conference: ARES-ARICE Symposium on Gas Fired Reciprocating Engines, Ottawa, Canmada, Sept. 11-14, 2005
- [7] Christopher R. Hardy, Michael J. Myers, John D. Myers, Robert L. Gadson, "10J Flashlamp Pumped Nd: YAG Breech Mounted Laser Igniter," SPIE International Symposium on Optics & Photonics, Optical Technologies for Arming, Safing, Fuzing, and Firing (OEI405) July 31- Aug. 4, 2005.
- [8] Ernst Wintner, Heinrich Kofler, Avinash Kumar Agarwal, Margarita Angelova Deneva and Marin Nenchev Nenchev, "Laser Ignition of Engines - A Contribution to Environmental Protection and a Challenge to Laser Technology" ANNUAL JOURNAL OF ELECTRONICS, 2014, ISSN
- J. D. Dale, P. R. Smy, R. M. Clements, Laser ignited internal combustion engine - an experimental study, Proceedings of SAE Congress Detroit, paper 780329, SAE, 1978.
- [10] T. X. Phuoc, Laser-induced spark ignition fundamental and applications, Optics and Lasers in Eng. 44, pp. 351-397, 2006.
- [11] W. Koechner, Solid-State Laser Engineering, 6th Ed., Springer Series in Optical Sciences, New York, Springer, pp. 764, ISBN: 0-387-29094-X, 2006.
- [12] H. Sakai, H. Kan, and T. Taira, >1 MW peak power singlemode high-brightness passively Q-switched Nd3+:YAG microchip laser", Opt. Express 16, pp. 19891-19899, 2008
- [13] M. Dubinskii, J. R. Goff, L. D. Merkle, V. K. Castillo, G. J. Quarles, Q-Switched Laser Operation of 8% Ceramic Nd:YAG, Conference on Lasers and Electro-Optics/Quantum Electronics and Laser Science and Photonic Applications Systems Technologies, Technical Digest (CD), Optical Society of America, paper CTuQ3,
- [14] X. Zhang, S. Zhao, Q. Wang, Q. Zhang, L. Sun, S. Zhang, Optimization of Cr4+-doped saturable absorber Q-switched lasers", IEEE J. of Quantum Electronics 33, pp. 2286-2294, 1997.
- [15] A. Sennaroglu, U. Demirbas, S. Ozharar, F. Yaman, Accurate determination of saturation parameters for Cr4+-doped solid-state saturable absorbers, J. Opt. Soc. Am. B 23, pp. 241-249, 2006.
- [16] H. Kofler, Development of a Laser Spark Plug and Comparative Testing, PhD Thesis, Faculty of Electrical Engineering and Information Technology, Vienna University of Technology, Vienna, Austria, 2009.
- [17] H. Kofler, E. Schwarz, E. Wintner, Experimental development of a monolithic passively Q-switched diode-pumped Nd:YAG laser, European Physical J. D 58, pp. 209-218, 2010.
- [18] Homepage Princeton Optronics: Introduction to verticalcavity (VCSEL) surface-emitting diode laser http://princetonoptronics.com/technology/technology.php (25.07.2013)
- [19] U-L-M Photonics, Lise-Meitner-Strasse 13, 89081 Ulm, Germany; http://www.ulm-photonics.com/.

[5] A. Bining, "California Advanced Reciprocating Internal Combustion [20] L. J. Radziemski, D. Cremers, Laser-Induced Plasmas and Applications, Marcel Dekker Inc., New York, 1989.

BIOGRAPHY



Author Abhishek Saxena is M.Tech in Production Engineering from state technical university of MP (RGTU), India. He is B.Tech in Mechanical Engineering from state technical university of UP (UPTU). He is presently working as

Professor Assistant in mechanical engineering department at IMS Engineering College Ghaziabad, India